

Technical data sheet

Rotavapor® R-220 Pro

The Rotavapor® R-220 Pro is designed to fulfill a wide range of distillation applications in the industrial environment. Safety, robustness and easy handling are the key benefits of this system. Seven different glass configurations and a wide range of accessories guarantees the perfect setup for maximum performance.



Overview

The Rotavapor® R-220 Pro is available in different versions and configurations to cover a broad range of applications. The following table provides a rough overview of the available versions.

Application	R-220 Pro	R-220 Pro	R-220 Pro	R-220 Pro
	Essential	Basic	High	Continuous
			Performance	
Including vacuum controller		•	•	•
Continuous distillation				•
High distillation rate (> 16 L Ethanol / h) *			•	
7 different glass configurations		•		

^{*} For a comprehensive comparison of the distillation rates, see Chapter 9 "Performance", page 15.

A wide range of applications can be performed with the R-220 Pro. Nevertheless some versions are specially designed to fulfill specific needs. The following table helps to choose the most suitable version.

Application	R-220 Pro	R-220 Pro	R-220 Pro	R-220 Pro
	Essential	Basic	High	Continuous
			Performance	
For easy distillable or drying products	++	++	+	-
Heat sensitive products	++	++	+	++
Reflux distillations (e.g. Recrystallization)) –	++	-	-
Continuous distillation (fully automated filling and draining process)	-	-	-	++
Solvent recycling	+	++	++	++
Foaming applications	-	++	+	-
Automatic distillation	-	++	+	-

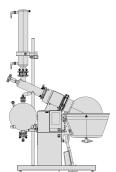
Legend:

- + + : Recommended version that is specially designed for this application
- +: Possible to perform this application, but not optimized for it.
- : not possible or recommended

Configurations

Each platform has its glass configuration according to their purpose


Rotavapor® R-220 Pro Essential



The "Essential" version is equipped with a vertical condenser and one receiving flask with a volume of 10 L. This configuration covers all the basic distillation needs. It is not recommended for bumping or foaming samples and also distillations under reflux are not possible.

Overall height incl. R-220 Pro: 1.70m

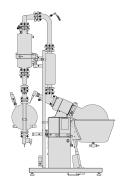
Rotavapor® R-220 Pro High Performance



The glass configuration of the "High performance" version, consists of two parallel condensers to be able to condense the higher amount of evaporated solvent. Combined with two receiving flasks of 10 L each.

Overall height incl. R-220 Pro: 1.80 m

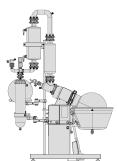
Rotavapor® R-220 Pro Continuous



The "Continuous" setup contains a shorter but equally efficient condenser and one receiving flask. It is based on the descending configuration.

Overall height incl. R-220 Pro: 1.75 m

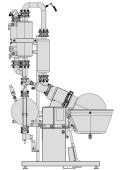
Rotavapor® R-220 Pro Extraction



The R-220 Pro Extraction is based on the Standard R-220 Pro with a descending condenser, 1 receiving flask and the special 4 liter extraction chamber. It is designed for continuous cold extraction of natural products.

Overall height incl. R-220 Pro: 1.75 m

Rotavapor® R-220 Pro high performance continuous (HP cont)



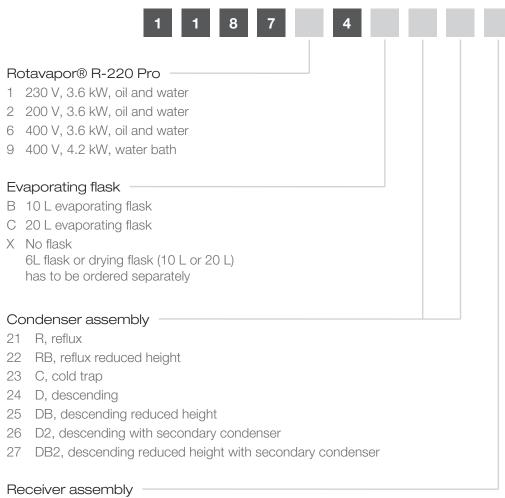
The R-220 Pro HP cont is the combination of the already well-known R-220 Pro HP and the R-220 Pro continuous. It offers the performance of the HP and the benefit of the continuous distillation.

Overall height incl. R-220 Pro: 1.80 m

Order code

Choose the configuration according to your needs:

Rotavapor® R-220 Pro



- 1 One receiving flask
- 2 Two receiving flasks

Rotavapor® R-220 Pro Essential (without Interface I-300 Pro)

1 1 8 7 6 C 2 0 1

Voltage

- 1 230 V, 3.6 kW, oil and water
- 2 200 V, 3.6 kW, oil and water
- 6 400 V, 3.6 kW, oil and water

Rotavapor® R-220 Pro Continuous



Voltage -

- 1 230 V, 3.6 kW, oil and water
- 2 200 V, 3.6 kW, oil and water
- 6 400 V, 3.6 kW, oil and water
- 9 400 V, 4.2 kW, water bath

Rotavapor® R-220 Pro High Performance (400 V / 6.3 kW)

1 1 8 7 7 4 C 3 4 2

Rotavapor® R-220 Pro high performance continuous (HP cont)

1 1 8 7 7 4 C 2 9 1

Rotavapor® R-220 Pro Extraction



Voltage -

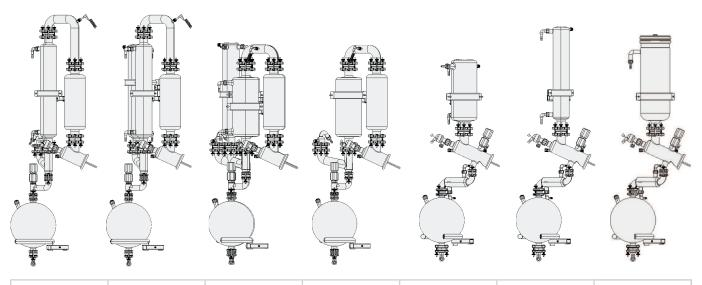
- 1 230 V, 3.6 kW, oil and water
- 2 200 V, 3.6 kW, oil and water
- 6 400 V, 3.6 kW, oil and water

Scope of delivery

All configurations are supplied ready to use.

Components	R-220 Pro
Glass configuration according to order configuration	1
Evaporating flask according to order configuration	1
All needed tubing's (vacuum and cooling)	1
Seal removing tool	1

Glassware



D	D2	DB2	DB	RB	R	C
Low boiling points and/or foaming products			3	High boiling po		Very low boil- ing point
Minimum emissions			Reflux reaction	ns		
Reduced height						
175 cm	175 cm	150 cm	150 cm	143 cm	163 cm	158 cm

Technical data

Rotavapor® R-220 Pro

	R-220 Pro	R-220 Pro	R-220 Pro	R-220 Pro
		Essential	Continuous	High Perfor- mance
Dimensions (W x D x H)	1200 x 710 x 1750 mm	1100 x 560 x 1700 mm	1200 x 600 x 1750 mm	1200 x 710 x 1800 mm
Weight	100 kg	85 kg	100 kg	110 kg
Connection voltage	200 VAC (1Ph, N, G) ± 10 %	200 VAC (1Ph, N, G) ± 10 %	200 VAC (1Ph, N, G) ± 10 %	-
	220 - 240 VAC (1Ph, N, G) ±	220 - 240 VAC (1Ph, N, G) ±	220 - 240 VAC (1Ph, N, G) ±	-
	10 %	10 %	10 %	
	400 VAC (3Ph, N, G) ± 10 %			
Frequency	50 / 60 Hz			
Power consumption (3600 W heater)	5000 W	5000 W	5000 W	-
Power consumption (4200 W heater)	5500 W	-	5500 W	-
Power consumption (6300 W heater)	-	-	-	7500 W
Pollution degree	2	2	2	2
Overvoltage category	II	II	II	II
Approval	CE	CE	CE	CE
(400 VAC Connection Voltage)	UL/CSA	UL / CSA	-	-
Approval (200 VAC Connection Voltage)	CE	CE	CE	CE
Rotation Motor	1-phase 0.6 A at 50 Hz 10 Nm			
Rotation controlling	Electronically	Electronically	Electronically	Electronically
Rotation speed range	5 – 150 rpm			
Rotation accuracy	± 1 rpm at 5 rpm to ± 5 rpm at 150 rpm	± 1 rpm at 5 rpm to ± 5 rpm at 150 rpm	± 1 rpm at 5 rpm to ± 5 rpm at 150 rpm	± 1 rpm at 5 rpm to ± 5 rpm at 150 rpm
Cooling consumption (adjustable via integrated needle valve)	120 – 200 L/h			
Cooling restriction abs. without pulsation	max. 2.7 bar	max. 2.7 bar	max. 2.7 bar	max. 2.7 bar

	R-220 Pro	R-220 Pro	R-220 Pro	R-220 Pro
		Essential	Continuous	High Perfor- mance
Heating medium (3600 W heater)	Water or oil	Water or oil	Water or oil	-
Heating medium (4200 W heater)	Water	-	Water	-
Heating medium (6300 W heater)	-	-	-	Water
Heating capacity (3600 W heater)	Ambient to 180 °C	Ambient to 180 °C	Ambient to 180 °C	-
Heating capacity (4200 W heater)	Ambient to 100 °C	-	Ambient to 100 °C	-
Heating capacity (6300 W heater)	-	-	-	Ambient to 100 °C
Heating bath accuracy	± 2 °C	±2°C	±2°C	±2°C

Ambient conditions

For indoor use only.

Max. altitude above sea level	2000 m
Ambient and storage temperature	5 – 40 °C
Maximum relative humidity	80% for temperatures up to 31 °C decreasing linearly to 50 % relative humidity at 40 °C

Materials

Housing	Stainless steel 1.4301 (AISI 304)
Gear head	Aluminum cast (3.2373)
Painting	Powder coated with Epoxy (EPX)
Bath pan	Stainless steel 1.4404 (AISI 316L)
Heating element	Stainless steel 1.4404 (AISI 316L)
Glass	Borosilicate 3.3
In contact with product	FDA approved materials

Safety

Safety coated glassware	Yes, except the evaporating flask
Over temperature protection of the bath	Separate monitoring circuit with manual reset Error if temperature is 15 °C above set value
Rotation	Soft start Stop in case of blocked rotation
At any Error	Bath lowering, heater off, rotation off Type of error showed on display Reset with main switch

Display

Bath temperature	1 °C steps
Cooling temperature (option)	1 °C steps
Vapor temperature	1 °C steps
Set rotation speed	1 rpm steps
Set bath temperature	1 °C steps
Actual vacuum	1 mbar steps
Set vacuum	1 mbar steps

Sensors

Vapor temperature	PT-1000, 2 wire
Bath temperature	PT-1000, 2 wire
Speed sensor	Hall-sensor
Vacuum	Ceramic, capacitive

Features R-220 Pro

Two displays	All parameters at a glance on two large displays Always all information available and easy operation at the same time
Easy flask handling	Snap flask coupling to fix the evaporating flask Ensures the safe and easy mounting of the evap- orating flask by a single person
Safety coated glass ware	All glass assemblies (except the evaporating flask) are coated with a robust and transparent safety coating To protect the operator from injuries in case of a glass breakage
Indication of process parameters of R-220 Pro	Displays all operating parameters Indicates set and actual values of heating bath, coolant temperature and rotation speed
Dynamic distillation	Distillation process starts immediately after choosing the solvent from the library Starts the distillation immediately and adjusts the vacuum dynamically – even if the chiller or bath have not reached their set temperatures.
Remote control	The Interface I-300 Pro can be removed and used in combi- nation with a 15 m communication cable to remotely control the complete system Enables the Rotavapor® to be operated from a distance or from behind a closed fume hood
Remote monitoring	BUCHI Monitor APP for iOS, Android and Windows offers push notifications and live view of all process parameters Allows to track current status of distillation remotely via smart- phones / tablets and informs user when process is terminated

Data recording Process can be exported on an SD card for further analysis and traceability purpose Enables the continuous recording of all process parameters Wear part library Internal library lists common wear parts inclusive of order code Allows a convenient replacing process of wear parts and alerts user to check vacuum seal Rotavapor® Openinterface Open Interface allows to have an status overview of different BUCHI devices and to have communication between them. Full control on all parameters and functions via PC. Leak test Integrated test checks system for possible leaks and displays result Allows verifying tightness of the system automatically Different operating modes Manual vacuum control Manual management of pressure settings and aeration Timer function Manual vacuum control, stops process after preset time has elapsed AutoDest Performs automatic multi-stage distillation with specific settings adjusted by the system Continuous pumping Pump runs constantly Methods (SOP's) Performs distillation according to a sequence of program- med steps with defined times and parameters and graphical illustration Multi-languages Overpressure prevention Automatic aeration when pressure is above 1000 - 1300 mbar (adjustable) Shuts down activity of bath and chiller, hence lowers energy consumption if system remains inactive for a predefined time period	Charting	All parameters are graphically displayed to facili- tate the super- vision of distillation. With the BUCHI Monitor APP also on your mobile device
order code Allows a convenient replacing process of wear parts and alerts user to check vacuum seal Rotavapor® OpenInterface Open Interface allows to have an status overview of different BUCHI devices and to have communication between them. Full control on all parameters and functions via PC. Leak test Integrated test checks system for possible leaks and displays result Allows verifying tightness of the system automatically Different operating modes Manual vacuum control Manual management of pressure settings and aeration Timer function Manual vacuum control, stops process after preset time has elapsed AutoDest Performs automatic multi-stage distillation with specific settings adjusted by the system Continuous pumping Pump runs constantly Methods (SOP's) Performs distillation according to a sequence of program- med steps with defined times and parameters and graphical illustration Multi-languages en, de, fr, it, es, zh, ja, ru, pt-br, id, ko Overpressure prevention Automatic aeration when pressure is above 1000 - 1300 mbar (adjustable) ECO-mode Shuts down activity of bath and chiller, hence lowers energy consumption if system remains inac-	Data recording	ther analysis and traceability purpose Enables the continuous recording of all process
Rotavapor® OpenInterface Open Interface allows to have an status overview of different BUCHI devices and to have communication between them. Full control on all parameters and functions via PC. Leak test Integrated test checks system for possible leaks and displays result Allows verifying tightness of the system automatically Different operating modes Manual vacuum control • Manual management of pressure settings and aeration Timer function • Manual vacuum control, stops process after preset time has elapsed AutoDest • Performs automatic multi-stage distillation with specific settings adjusted by the system Continuous pumping • Pump runs constantly Methods (SOP's) • Performs distillation according to a sequence of program- med steps with defined times and parameters and graphical illustration Multi-languages en, de, fr, it, es, zh, ja, ru, pt-br, id, ko Overpressure prevention Automatic aeration when pressure is above 1000-1300 mbar (adjustable) ECO-mode	Wear part library	order code
of different BUCHI devices and to have communication between them. Full control on all parameters and functions via PC. Leak test Integrated test checks system for possible leaks and displays result Allows verifying tightness of the system automatically Different operating modes Manual vacuum control Manual management of pressure settings and aeration Timer function Manual vacuum control, stops process after preset time has elapsed AutoDest Performs automatic multi-stage distillation with specific settings adjusted by the system Continuous pumping Pump runs constantly Methods (SOP's) Performs distillation according to a sequence of program- med steps with defined times and parameters and graphical illustration Multi-languages en, de, fr, it, es, zh, ja, ru, pt-br, id, ko Overpressure prevention Automatic aeration when pressure is above 1000 - 1300 mbar (adjustable) ECO-mode		parts and alerts user to check vacuum seal
and displays result Allows verifying tightness of the system automatically Different operating modes Manual vacuum control • Manual management of pressure settings and aeration Timer function • Manual vacuum control, stops process after preset time has elapsed AutoDest • Performs automatic multi-stage distillation with specific settings adjusted by the system Continuous pumping • Pump runs constantly Methods (SOP's) • Performs distillation according to a sequence of program- med steps with defined times and parameters and graphical illustration Multi-languages • en, de, fr, it, es, zh, ja, ru, pt-br, id, ko Overpressure prevention Automatic aeration when pressure is above 1000-1300 mbar (adjustable) ECO-mode Shuts down activity of bath and chiller, hence lowers energy consumption if system remains inac-	Rotavapor® OpenInterface	of different BUCHI devices and to have communication between them. Full control on all parame-
Manual management of pressure settings and aeration Timer function Manual vacuum control, stops process after preset time has elapsed AutoDest Performs automatic multi-stage distillation with specific settings adjusted by the system Continuous pumping Pump runs constantly Methods (SOP's) Performs distillation according to a sequence of program- med steps with defined times and parameters and graphical illustration Multi-languages en, de, fr, it, es, zh, ja, ru, pt-br, id, ko Overpressure prevention Automatic aeration when pressure is above 1000 - 1300 mbar (adjustable) ECO-mode Shuts down activity of bath and chiller, hence lowers energy consumption if system remains inac-	Leak test	and displays result Allows verifying tightness of the system automati-
aeration Timer function Manual vacuum control, stops process after preset time has elapsed AutoDest Performs automatic multi-stage distillation with specific settings adjusted by the system Continuous pumping Pump runs constantly Methods (SOP's) Performs distillation according to a sequence of program- med steps with defined times and parameters and graphical illustration Multi-languages en, de, fr, it, es, zh, ja, ru, pt-br, id, ko Overpressure prevention Automatic aeration when pressure is above 1000 - 1300 mbar (adjustable) ECO-mode Shuts down activity of bath and chiller, hence lowers energy consumption if system remains inac-	Different operating modes	Manual vacuum control
Manual vacuum control, stops process after preset time has elapsed AutoDest Performs automatic multi-stage distillation with specific settings adjusted by the system Continuous pumping Pump runs constantly Methods (SOP's) Performs distillation according to a sequence of program- med steps with defined times and parameters and graphical illustration Multi-languages en, de, fr, it, es, zh, ja, ru, pt-br, id, ko Overpressure prevention Automatic aeration when pressure is above 1000 - 1300 mbar (adjustable) ECO-mode Shuts down activity of bath and chiller, hence lowers energy consumption if system remains inac-		
AutoDest Performs automatic multi-stage distillation with specific settings adjusted by the system Continuous pumping Pump runs constantly Methods (SOP's) Performs distillation according to a sequence of program- med steps with defined times and parameters and graphical illustration Multi-languages en, de, fr, it, es, zh, ja, ru, pt-br, id, ko Overpressure prevention Automatic aeration when pressure is above 1000 - 1300 mbar (adjustable) ECO-mode Shuts down activity of bath and chiller, hence lowers energy consumption if system remains inac-		Timer function
 Performs automatic multi-stage distillation with specific settings adjusted by the system Continuous pumping Pump runs constantly Methods (SOP's) Performs distillation according to a sequence of program- med steps with defined times and parameters and graphical illustration Multi-languages en, de, fr, it, es, zh, ja, ru, pt-br, id, ko Overpressure prevention Automatic aeration when pressure is above 1000 - 1300 mbar (adjustable) ECO-mode Shuts down activity of bath and chiller, hence lowers energy consumption if system remains inac- 		
specific settings adjusted by the system Continuous pumping Pump runs constantly Methods (SOP's) Performs distillation according to a sequence of program- med steps with defined times and parameters and graphical illustration Multi-languages en, de, fr, it, es, zh, ja, ru, pt-br, id, ko Overpressure prevention Automatic aeration when pressure is above 1000 - 1300 mbar (adjustable) ECO-mode Shuts down activity of bath and chiller, hence lowers energy consumption if system remains inac-		AutoDest
 Pump runs constantly Methods (SOP's) Performs distillation according to a sequence of program- med steps with defined times and parameters and graphical illustration Multi-languages en, de, fr, it, es, zh, ja, ru, pt-br, id, ko Overpressure prevention Automatic aeration when pressure is above 1000 - 1300 mbar (adjustable) ECO-mode Shuts down activity of bath and chiller, hence lowers energy consumption if system remains inac- 		
Methods (SOP's) Performs distillation according to a sequence of program- med steps with defined times and parameters and graphical illustration Multi-languages en, de, fr, it, es, zh, ja, ru, pt-br, id, ko Overpressure prevention Automatic aeration when pressure is above 1000 - 1300 mbar (adjustable) ECO-mode Shuts down activity of bath and chiller, hence lowers energy consumption if system remains inac-		Continuous pumping
 Performs distillation according to a sequence of program- med steps with defined times and parameters and graphical illustration Multi-languages en, de, fr, it, es, zh, ja, ru, pt-br, id, ko Overpressure prevention Automatic aeration when pressure is above 1000 - 1300 mbar (adjustable) ECO-mode Shuts down activity of bath and chiller, hence lowers energy consumption if system remains inac- 		Pump runs constantly
program- med steps with defined times and parameters and graphical illustration Multi-languages en, de, fr, it, es, zh, ja, ru, pt-br, id, ko Overpressure prevention Automatic aeration when pressure is above 1000 - 1300 mbar (adjustable) ECO-mode Shuts down activity of bath and chiller, hence lowers energy consumption if system remains inac-		Methods (SOP's)
Overpressure prevention Automatic aeration when pressure is above 1000 - 1300 mbar (adjustable) ECO-mode Shuts down activity of bath and chiller, hence lowers energy consumption if system remains inac-		program- med steps with defined times and pa-
ECO-mode Shuts down activity of bath and chiller, hence lowers energy consumption if system remains inac-	Multi-languages	en, de, fr, it, es, zh, ja, ru, pt-br, id, ko
ers energy consumption if system remains inac-	Overpressure prevention	·
	ECO-mode	ers energy consumption if system remains inac-

Accessories

System

	Order no.	Image
Vacuum Pump V-600	11V600800	
Chemically resistant 3-stage diaphragm pump. It impresses with its silent and economical operation. Capacity and final vacuum: 3.1 $$ m $^3/h,1.5$ mbar		
Vacuum Pump V-600	11V600810	
Chemically resistant 3-stage diaphragm pump. It impresses with its silent and economical operation. With secondary condenser. Capacity and final vacuum: 3.1 m³/h, 1.5 mbar		
Trolley	041257	
Stainless steel trolley with extra space.		
Recirculating Chiller F-325	11F32501	<u>^</u>
Recirculating chiller with a cooling capacity of 2500 W at 15 °C. This chiller is not only cooling the Rotavapor® R-220 Pro but also operates as a trolley and host of the Vacuum Pump V-600. Dimensions are (WxDxH): 1100 x 660 x 560 mm		
Vacuum valve, 4 mm, 24 V, connection piece 12.5 mm	11055928	
Electrical valve for vacuum regulation when operated with a non-BUCHI vacuum pump.		
Cooling water valve	041191	
Eliminates unnecessary water waste by stopping cooling water flow when not in use.		

Safety

	Order no.	Image
Manual flask handler for 20 L flask	041400	
For easy mounting and removal of the flasks along with safe transport.		
Bath shield cpl.	11055364	1
Separate bath shield complete		

	Order no.	lmage
Standard safety shield	11055796	
Safety shield for the following glass assemblies, with one receiving flask: D, D2, R, C		
Standard safety shield, two flasks	11055797	
Safety shield for the following glass assemblies, with two receiving flask: D, D2, R, C		
Safety shield, Bullfrog	11055798	
Safety shield for the following glass assemblies, with one receiving flask: DB, DB2, RB		
Safety shield, Bullfrog, two flasks	11055799	
Safety shield for the following glass assemblies, with two receiving flask: DB, DB2, RB		
Grid only for bath	11055972	
Protective grid cpl.	11056081	
Protects the glass assembly and the bath against falling objects (only in conjunction with corresponding safety shield)		
Automation		
	Order no.	Image
oam detector assembly	11056083	
nternal sensor detects rising foam and triggers a short aeration oulse, eliminating foam.		
Only in combination with a descending glass assembly.		
Cooling water flow sensor	11055971	Á
Checks the flow of coolant, stopping operation when flow of coolant is insufficient or interrupted.		
Cooling water temperature sensor	11055988	
Needed to display the coolant temperature for optimal distillation		

settings.

	Order no.	Image
Level sensor for receiving flask	11056192	
For defined concentration of product or to prevent an overflow of the secondary condenser if combined with a Vacuum Pump V-600 with secondary condenser		
Automatic bath replenishment	11075555	
Detects the water level in the bath to ensures a constant level and protects the bath from running dry.		
AutoDest sensor cpl.	11064486	
For automatic distillation. Measures temperature of cooling media.		
Vacuum is adjusted according to cooling capacity of condenser.		

Various

	Order no.	lmage
Vapor duct with integrated sinter plate	041100	\sim
The integrated sinter plate P3 protects the condenser assembly against powder and dust during the drying process.		
Flange adapter for flasks , SJ29.2/32	11058738	
To use a 1, 2 or 3 L evaporating flask with SJ29.2/32		
Evaporation flask 10 L, amber	11069604	
10 L flask with UV-protection, flange 150 mm		
Evaporation flask 20 L, amber	11069605	
20 L flask with UV-protection, flange 150 mm		
Stopper, PE, 120 mm	11057349	
To close the evaporating flask		
Floating balls	035001	
Reduces the loss of water in the bath and safes energy.		
Flask outlet suction system	041464	
With magnetic tip and PTFE tube (diameter 10 mm)		
IQ/OQ R-220 Pro	11064749	
official BUCHI document		

	Order no.	lmage
Communication cable. BUCHI COM, 15 m, 6p	11064090	

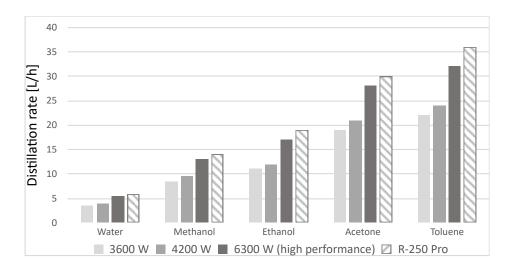
Spare parts

	Order no.	Image
Evaporating flask 6 L D150	027470	
For a sample volume of max. 4 L. Flange size 150 mm.		
Evaporating flask 10 L D150	027469	
For a sample volume of max. 6 L. Flange size 150 mm.		
Evaporating flask 20 L D150	027468	
For a sample volume of max. 10 L. Flange size 150 mm.		
Drying flask 10 L D150	028592	
Special shaped to dry up to 5 L product. Flange size 150 mm.		
Drying flask 20 L D150	028593	
Special shaped to dry up to 9 L product. Flange size 150 mm.		
Vapor duct	041084	
Vacuum seal, PTFE base	041095	
Evaporating flask seal, complete	041121	

	Order no.	lmage
FEP coated silicon gasket for DN25 (set of 5)	11056381	
FEP coated silicone gasket for DN40 (set of 5)	11056382	

Performance

The following chart shows the maximum distillation rate.



The maximum achievable distillation rate is not just related to the heating capacity, but also on rotation speed, flask size and temperature difference between bath and cooling.

To get a high distillation rate:

- set a high rotation speed
- choose a large evaporating flask (20 L)
- set a high temperature difference between bath and cooling

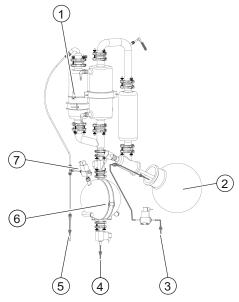
Functional principle - continuous distillation

The continuous version of the Rotavapor® R-220 Pro is based on the descending glass assembly. Four valves and three sensors are controlling the distillation process. This allows distillations of large volumes almost unattended.

This version is particularly suitable for solvent recycling or concentrations in industrial preparative chromatography.

The system controlls the followings functions:

- Automatically empties the receiving flask when full.
- Simultaneously refills the evaporation flask.
- Monitors fill levels in both the evaporating and receiving flasks.
- Controls valves for filling and draining.
- Safety shut down in case of flooding the system, empty product tank or blocked drain.



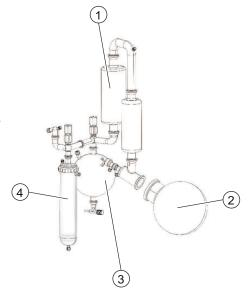
- 1 Level sensor safety
- 2 Level sensor evaporating flask
- 3 Product feed
- 4 Solvent outlet (drain)
- **5** Vacuum source
- 6 Level sensor receiving flask
- Aeration receiving flask

Functional principle - extraction assembly

The unique extraction configuration allows a continuous cold extraction of up to 4 liter of sample.

Solvent evaporates in the evaporating flask ② and condenses in the condenser ①. The clean solvent flows into the extraction chamber ④ and from there back to the evaporating flask.

In a second step, the collected extract in the evaporating flask can be concentrated by closing the valve to the extraction chamber and opens the valve to the receiving flask \Im .





www.buchi.com

Quality in your hands